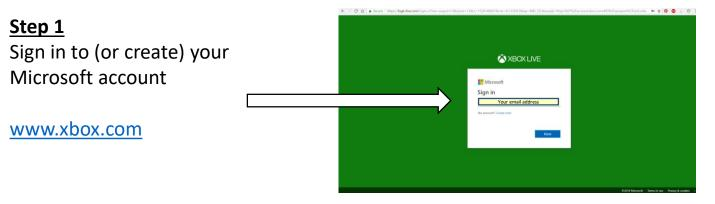


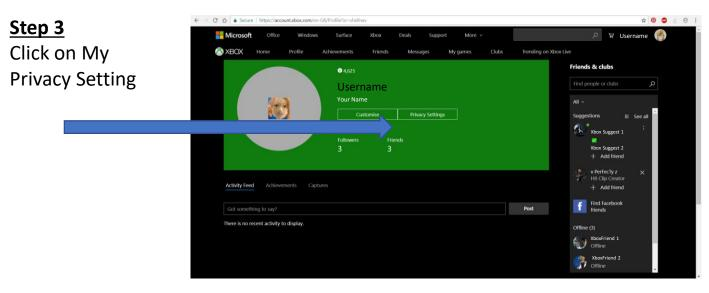
How to set up a family membership



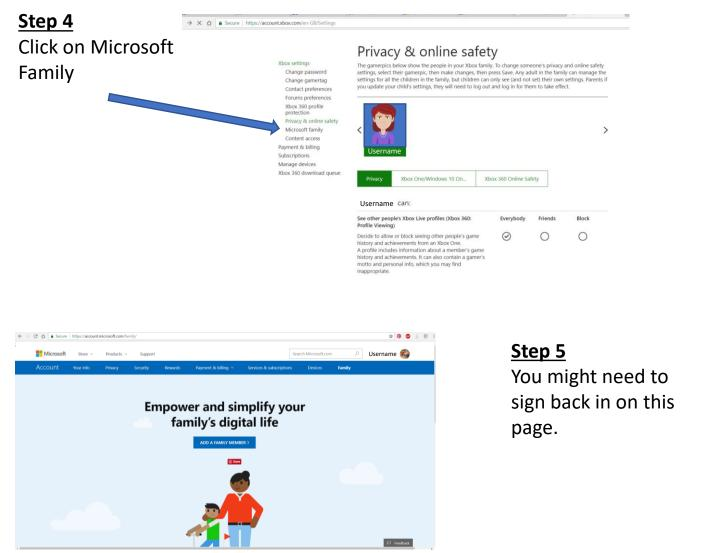


<u>Step 2</u> Go to My Xbox

Click on Profile



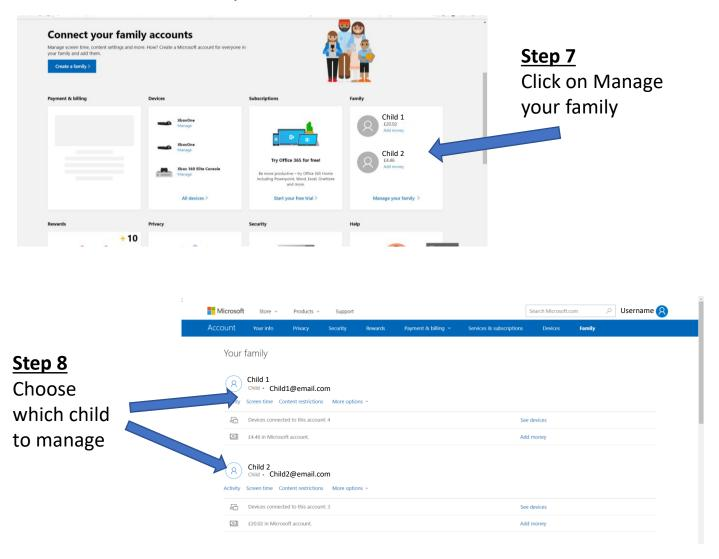
Created by Caroline Hughes @ St Cuthbert's Junior School

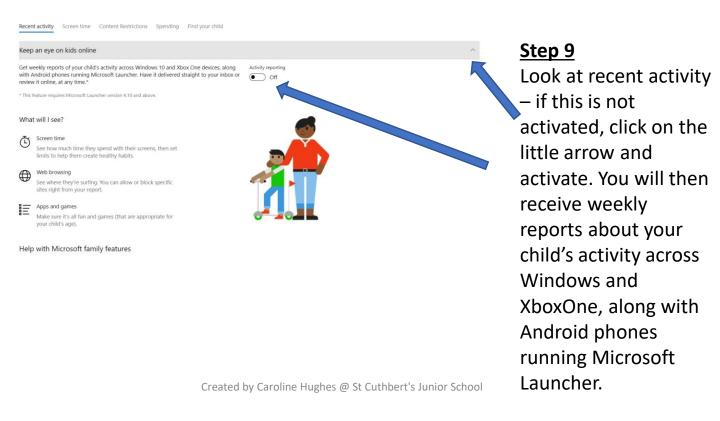


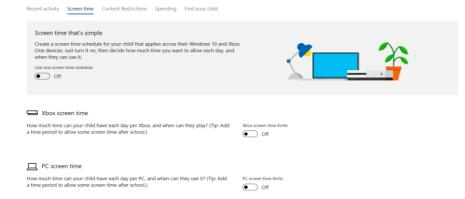
<u>Step 6</u> Click on add a family member

• Child O Adult	
Email or mobile number	
New Audio	
P	
Enter the characters you see	2

What to do after family members have been added







Step 10 Screen Time – this allows you to schedule screen time across Windows 10 and XboxOne devices.

eeds adult approval to buy things

Email me when my child gets stuff Off

appropriate websites

Adult content is blocked and SafeSearch is or

🖈 💿 💿 🔬 e

ate apps, games & medi

Off

Off

On On

Step 11

Content Restrictions – turn this one if you want to give approval for things a child can buy. Enables you to set age limits to block inappropriate apps and websites.

R Ask a pare	nt
--------------	----

Turn this on to require adult approval for the things that your child wants to buy in the Microsoft Store – except for what they get with gift cards or money in their Microsoft account

Recent activity Screen time Content Restrictions Spending Find your child

Apps, games & media

Set an age limit to block inappropriate apps, games and media. Anything that exceeds the content ratings you've decided are appropriate for your child will need your approval. This setting applies to Windows 10 and Xbox One devices.

Web browsing

Turn this on to block inappropriate websites and help protect your child from sites and search results that are too mature.

This setting only works with Microsoft Edge and Internet Explorer on Windows 10 and Xbox One devices and blocks commonly used browsers to help keep your child safer. To unblock them, go to **Always blocked** in the **Apps, games & media** section above.

Recent activity Screen time Content Restrictions Spending Find your child

Help kids shop responsibly

Add money to kids' Microsoft accounts, so they can buy what they want, without spending too much. Set content restrictions to help protect them from stuff that's too mature.

der removing these to help avoid surprise spending.

← → C ☆ O https://account.microsoft.com/family/settings/find-your-child/8088397474321139622

Microsoft account balance		
Ø	£4.46 United Kingdom (GBP)	
Conter payment options		
There are	e no restrictions on these payment options. Cons	
PayPal	PayPal - justin.j.hughes@btopenworld.com	

Purchase history

UNO® £7.99

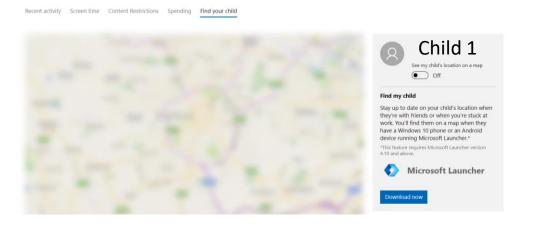
Minecraft Store Item 6 £4.99

Step 12

On the Spending tab, you can add money and to their Microsoft accounts and set content restrictions to protect them from things that are too mature.

Step 13

Find My Child Download Microsoft Launcher and you can locate your child through their Apple of Android phone.



Created by Caroline Hughes @ St Cuthbert's Junior School

11 May 2018

21 April 2018